Netnod Internet Exchange

RIPE 57

Dubai, UAE - October 2008 Nurani Nimpuno



Exchana Rock Solid Internet


Who are we?

- Non-profit, neutral exchange (1996)
 - Started out at KTH-NOC (1992)
- National infrastructure
 - Need for high availability
 - i.root-servers.net, TLDs, Official Swedish time, TPTEST, RIPE IRR
- Operate 6 IXPs in 5 cities
 - 2 switches in Stockholm
 - 50+ peers





Underground bunkers















• Stockholm - Charges ince fiber pairs - One to each • (Therefore) Other cities - ISP have to • Coordinate

Connecting to Netnod

- - Charges include cost of 2 separately routed
 - One to each bunker
 - (Therefore prices significantly higher in Stockholm)
- - ISP have to find a fiber provider themselves
 - Coordination needed to patch through to us



Rock Solid Internet Exchang

Pricing structure

- Looking at further reductions 2009
- Stockholm*
 - Outer city
 - 2×10GE: 350k SEK (~35k €)
 - 2x1GE: 280k SEK (~28k €)
 - Inner city:
 - 2x10GE: 265k SEK (~27k €)
 - 2x1GE: 195k SEK (~20k €)
- Malmö/Gothenburg/Sundsvall
 - 10GE: 110k SEK (~11k €)
 - IGE: 75k SEK (~8k €)

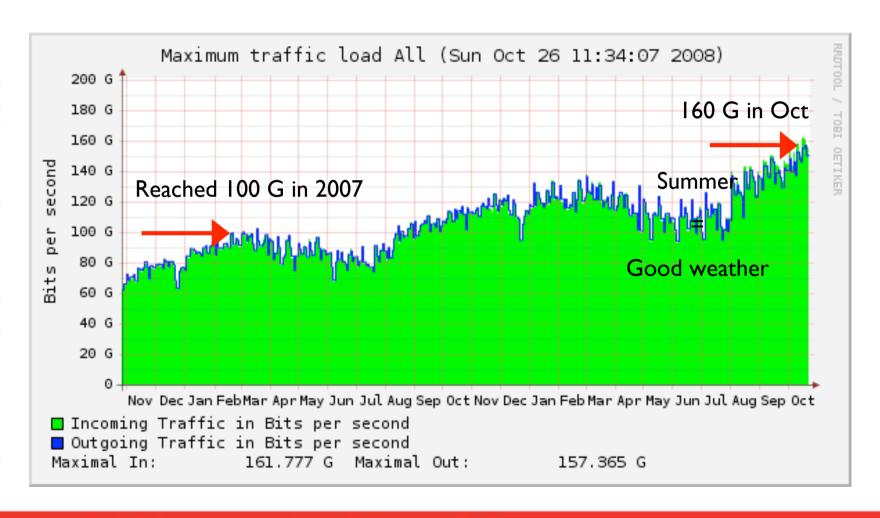
*Stockholm fees include

2 connections &

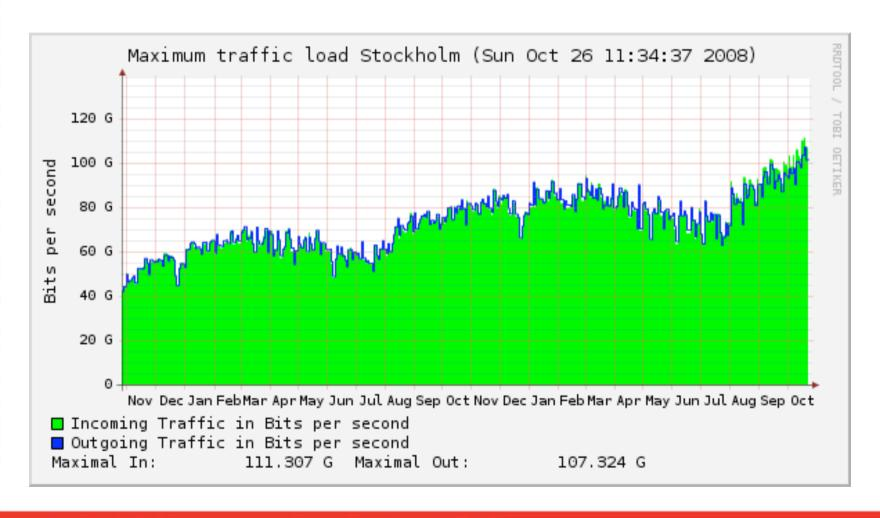
2 separate fiber pairs



Cumulative traffic



Traffic - Stockholm





Some observations

- Continued traffic growth
 - Total traffic above 100 G in 2007
- 160G today
 Continued 10 GE port demand
 Very high amount of traffic / peer
 2-2.5 Gbps / peer today
 European average ~ 0.5 Gbps

Questions?

Nurani Nimpuno

nurani@netnod.se

